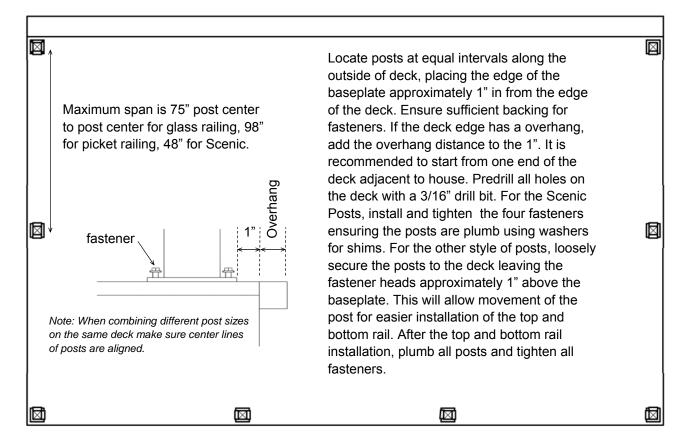


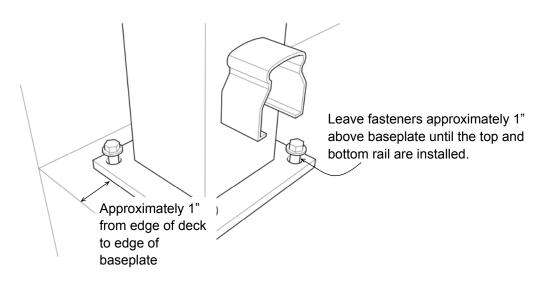
2 1/2" Deck Post Installation

Residential installation only. Commercial applications may differ.

Always check with local building codes prior to purchasing and installing this product.

EP, LP, CP, SP EP36, LP36, CP36, SP36 SEP, SLP, SCP Does not apply to STLP. See separate instructions.





When Century Railing is being used as a guardrail, do not exceed the maximum span stated for the various types of railing as this is outside our engineering spec and is at end users own risk and could result in a failed inspection. It is the sole responsibility of the home owner/contractor to comply with local building codes.

9685 Agur St. Summerland B.C. V0H 1Z2

Phone: 778-516-6250 Fax: 778-516-6003 Toll Free 1-888-493-1103

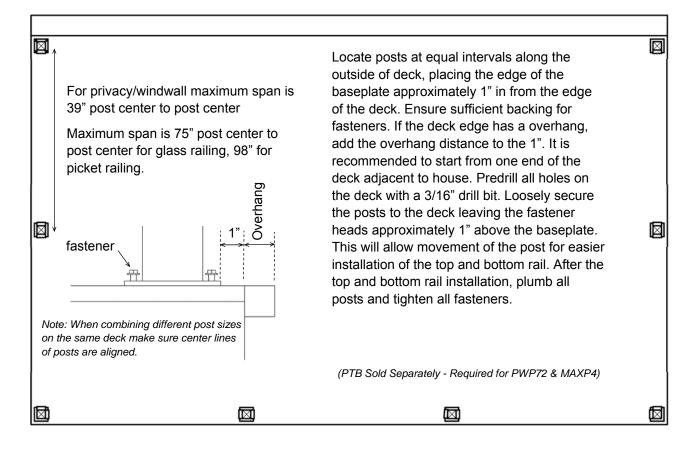
www.centuryrailings.com

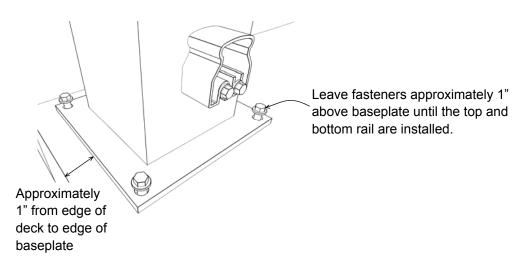
For further detailed instructions visit our website or call us toll free



3" & 4" Deck Post Installation

Residential installation only. Commercial applications may differ. Always check with local building codes prior to purchasing and installing this product.





When Century Railing is being used as a guardrail, do not exceed the maximum span stated for the various types of railing as this is outside our engineering spec and is at end users own risk and could result in a failed inspection. It is the sole responsibility of the home owner/contractor to comply with local building codes.

9685 Agur St. Summerland B.C. V0H 1Z2

Phone: 778-516-6250 Fax: 778-516-6003 Toll Free 1-888-493-1103

www.centuryrailings.com

For further detailed instructions visit our website or call us toll free